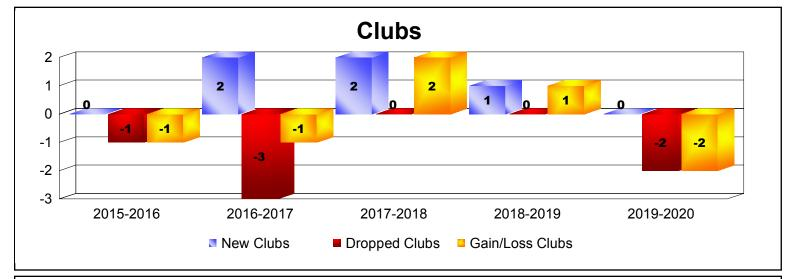
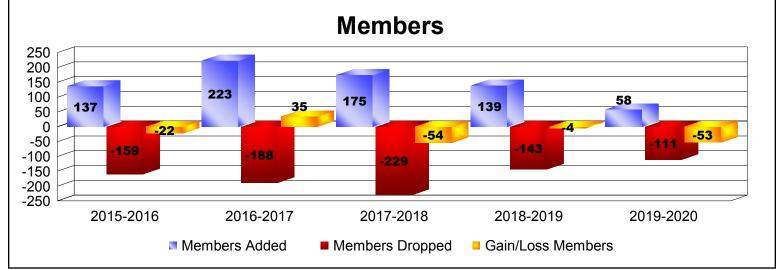
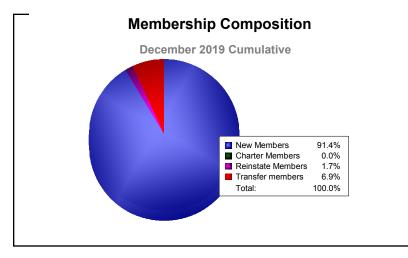
District 29 I

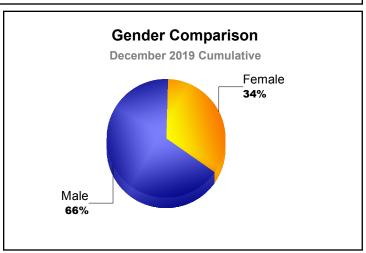
As of December 2019 Cumulative

Year	New Clubs	Dropped Clubs	Gain/ Loss Clubs	New Members	Charter Members	Reinstate Members	Transfer Members	Total Member Added	Total Members Dropped	Gain/ Loss Members
2015-2016	0	-1	-1	128	1	4	4	137	-159	-22
2016-2017	2	-3	-1	139	64	10	10	223	-188	35
2017-2018	2	0	2	117	43	14	1	175	-229	-54
2018-2019	1	0	1	105	23	5	6	139	-143	-4
2019-2020	0	-2	-2	53	0	1	4	58	-111	-53
Average	1	-1	0	108	26	7	5	146	-166	-20









MBR0065 Page 1 of 1 1/6/2020 4:34:28AM